# EMBODIED CARBON – A HIDDEN HEAVYWEIGHT FOR THE CLIMATE

How financing and policy can reduce the carbon footprint of building materials and construction

PEEB Working Paper October 2021



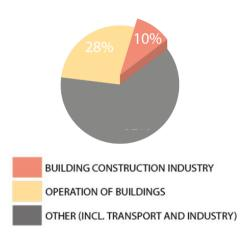
## CONTENT

EX	ECUTIV	/E SUMMARY	3
1. CLI		DING MATERIALS AND CONSTRUCTION – A HIDDEN HEAVY WEIGHT FO	
2.	EMB	DDIED CARBON – WHAT CAUSES MOST EMISSIONS?	8
	2.1. 2.2.	The heavy climate impact of steel and cement The need for data	
3. BE		TEGIES TO AVOID EMBODIED CARBON – FROM DESIGN TO END-OF-LIFE	
	3.1. 3.2. 3.3.	Planning – build less, build smarter Design – materials, quantities, durability and recycling Construction, refurbishment and end-of-life – more efficiency, less waste	13
4. AL		DING MATERIALS – FROM DECARBONISING CONCRETE AND STEEL TO ATIVE MATERIALS	15
	4.1. 4.2. 4.3.	Conventional vs. alternative building materials? We need both! Reducing the carbon footprint of conventional materials Alternative building materials – from bio-based to recycled	17
5. BU		FORWARD – HOW CAN WE ACCELERATE THE SHIFT TO LOW-CARBON GS?	21
	5.1. 5.2. 5.3.	Policy Finance Knowledge and capacity	21 24 25
RE	FEREN	CES	26
AN	INEX		31

## **EXECUTIVE SUMMARY**

A new area the size of Paris is built every week, as the world is going through an unprecedented era of massive construction. As a result, the global building floor area is expected to double by 2060. Buildings and construction have a massive carbon footprint. This sector is responsible for 38% of energy-related CO<sub>2</sub> emissions, that is more than other types of industry, or transport.

The production of building materials and construction activities is responsible for a quarter of this buildings climate challenge, causing **10% of global energyrelated greenhouse gas emissions**.



Building construction causes 10% of energyrelated emissions Graph: PEEB; data from GlobalABC, 2020

The **manufacturing of cement and steel causes most of these emissions**, given the high emissions that occur during the production process, and the widespread use of these materials. Aluminum, glass and insulation materials also have considerable emissions.

Buildings and construction emissions			
	2019 (Mt*CO <sub>2</sub> )	Share of energy- related emissions	
Material manufacturing	3.430		
Cement and steel manufacturing for construction	2.038		
Other materials	1.391	10%	
Buildings Construction	130		
Construction energy use	130		
Buildings Operation	9.953	28%	
Buildings and construction value chain	13.512	38%	

Buildings operation and construction emissions from energy use. Based on IEA 2020

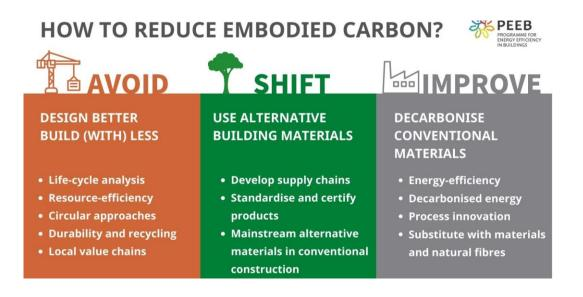


**Construction works**, as well as refurbishment and deconstruction, are energy intensive. Nevertheless, the relative weight of construction, when compared to the production of building materials is small.

#### The strategies exist – from building smarter to decarbonising building materials

**Despite its massive weight, embodied carbon is still a "blind spot" in strategies to reduce building emissions.** We need to rethink how we construct our buildings to reduce embodied carbon. Strategies range from building less, to improved designs that have a longer lifetime, require less material or use low-carbon materials. **Circular approaches** to construction turn buildings into banks of valuable materials that can be reused through "**urban mining**", to reduce the need for new materials.

For building materials, we need a double strategy: **There is no alternative to reducing the emissions of the most used building materials**: steel-reinforced concrete and other conventional building materials like aluminium, plastic and glass. We therefore need swift action to **reduce the carbon footprint of conventional building materials** such as concrete and steel. At the same time we need to increase the market share of **alternative soutions**, **such as bio-based materials**.



**Low-carbon building materials and construction are ready to be scaled up.** Companies and start-ups across the globe have developed alternative materials as a state-of-the-art product for today's real-estate markets, and large corporations are looking to decarbonise the production of cement and steel.

Still, **without dedicated policies or dedicated support, sustainable building materials will not get into the mainstream**. Embodied carbon targeting policies are necessary for a business environment that tackles embodied carbon.

### How can policy and financing reduce embodied carbon<sup>1</sup>?

Dedicated support is needed to decarbonise building materials and construction and accelerate the uptake of sustainable building materials.

#### Policy

- **Climate targets** NDCs to guide policy and attract climate financing
- **Regulations** life-cycle emissions reporting requirements and limits
- **Standards and norms** certification of new low carbon materials and adaptation of standards.
- Labels for low embodied emission buldings
- **Public procurement** life-cycle carbon, resource-efficient design and recycling.

#### Finance

- **Financial incentives** green building programmes and incentives such as tax rebates
- **Investors** support investor in implementing decarbonization policies and transparency through reporting requirement.
- **Development banks** embodied carbon accounting in projects and including embodied carbon as a criteria for financing

#### **Knowledge and Capacity**

- **Technical knowledge** applied research, innovation among manufacturers and suppliers, knowledge of architects and construction companies and national testing facilities.
- **Data** country-specific building material databases to calculate emissions.
- Market development- business skills for sustainable building materials; market potentials and customer awareness.

This PEEB Working Paper presents the key facts on embodied carbon, as well as practical strategies on how to reduce embodied carbon during the planning, design and construction process, as well as for building materials. To promote action on embodied carbon, it then lays out how policy and financing can be used to accelerate the decarbonisation of building materials and construction.

<sup>&</sup>lt;sup>1</sup> Embodied carbon refers to the carbon dioxide (CO<sub>2</sub>) emissions from building materials and construction processes throughout the whole lifecycle of a building. It includes both the emissions from energy use and chemical processes during the production of building materials.

## 1. BUILDING MATERIALS AND CONSTRUCTION – A HIDDEN HEAVY WEIGHT FOR THE CLIMATE

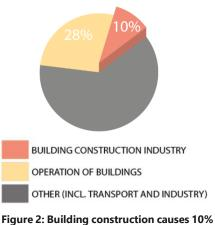
The world is going through an unprecedented phase of massive construction. The **global building floor area is expected to double by 2060** (GlobalABC, 2017). An area the size of the city of Paris is added to the global built surface every week (IEA, 2021). Asia and Africa are predicted to see the highest growth (cf. figure 3).

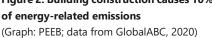


Figure 1: The global building stock is expected to double

**Buildings and construction have a massive carbon footprint**. This sector is responsible for 38% of energyrelated CO<sub>2</sub> emissions, that is more than other types of industry, or transport (GlobalABC, 2020b; cf. figure 2). The energy used for heating, cooling and appliances during the lifetime of a building makes up the largest part of these emissions and must be rapidly addressed through energy efficiency and decarbonisation of the energy supply.

**Still, the impact of building materials and the construction industry is often forgotten.** The production of building materials and construction activities (*embodied carbon*<sup>2</sup>), are responsible for a quarter of this buildings climate challenge, causing **10% of global energy-related greenhouse gas emissions** (GlobalABC, 2020b, cf. figure 2).





The manufacturing of cement and steel causes most of these emissions, given the high emissions that occur during the production process, and the widespread use of these materials. Aluminum, glass and insulation materials also have considerable emissions (GlobalABC, 2018).<sup>3</sup>

 $<sup>^{2}</sup>$  *Embodied carbon* refers to the carbon dioxide (CO<sub>2</sub>) emissions from building materials and construction processes throughout the whole lifecycle of a building. It includes both the emissions from energy use and chemical processes during the production of building materials.

Embodied carbon includes the emissions arising from each stage of the building life-cycle model, as defined by EN 15978 and ISO 21930: raw material extraction (A1), transport to manufacturing facilities (A2), manufacturing (A3), transport to a construction site (A4), construction (A5), use phase (B1), maintenance (B2), repair (B3), replacement (B4), refurbishment (B5), deconstruction (C1), transport to waste processing (C2), waste processing (C3) and final disposal (C4) (WBCSD 2021b)

<sup>&</sup>lt;sup>3</sup> There is no internationally accepted estimate giving the full amount of emissions from building materials and construction. A complete picture of these emissions would include both the 10% share of global energy-related greenhouse gas emissions from building materials and construction, as well as those emissions from chemical processes.

The construction of new infrastructures in developing countries and emerging economies alone could lead to 350 Gt of CO<sub>2</sub> emissions by 2050, if the same patterns of CO<sub>2</sub>-intensive materials continues. That represents a **third of the entire CO<sub>2</sub> budget that is available, if climate change is to be limited to less than 2°C** (WGBU, 2016).

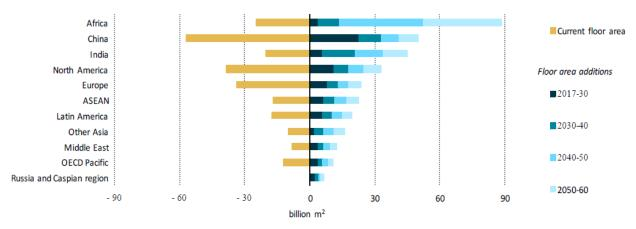


Figure 3: Floor area additions to 2060 by key regions (Source: GlobalABC, 2017)

**Embodied carbon, i.e. the carbon cost of manufacturing building materials and construction activities, is a "blind spot"** in strategies to reduce building sector emissions. International initiatives have started to address the topic and promote action on whole-life carbon (cf. box 1). Still, much more needs to be done to reduce greenhouse gas emissions from building materials and construction.

#### International initiatives to address embodied carbon

- World Green Building Council (2019): Bringing Embodied Carbon Upfront <u>https://www.worldgbc.org/embodied-carbon</u>
- World Business Council for Sustainable Development, WBCSD (2020): Building System Carbon Framework https://www.wbcsd.org/contentwbc/download/9731/146973/1
- UNFCCC (2020): Climate Action Pathway: Human Settlements <u>https://unfccc.int/sites/default/files/resource/ExecSumm HS 0.pdf</u>
- ACT Initiative Assessing low-Carbon Transition initiative <u>https://actinitiative.network/</u>

## 2. EMBODIED CARBON – WHAT CAUSES MOST EMISSIONS?

The emissions from building materials and construction are irreversible once a building has been built. **The production of building materials makes up the largest share of embodied carbon**. Material manufacturing caused 3.4 Gt of CO<sub>2</sub> emissions in 2019 due to energy use alone – not counting the additional emissions from chemical processes. Transport, construction, maintenance and refurbishment, as well as demolition and waste management add to emissions, but on a much lower scale (cf. Table 1).

Buildings and construction emissions			
	2019 (Mt*CO <sub>2</sub> )	Share of energy-related emissions	
Material manufacturing	3.430		
Cement and steel manufacturing for construction	2.038		
Other materials	1.391	10%	
Buildings Construction	130		
Construction energy use	130		
Buildings Operation	9.953	28%	
Buildings and construction value chain	13.512	38%	

Table 1: Buildings operation and construction emissions from energy use. Based on IEA 2020

The relative weight of embodied emissions to emissions from operations increases, as buildings become more energy-efficient, and as decarbonization of energy supply proceeds. Figure 4 illustrates when emissions occur and their relative weight, based on a sample of five low-carbon buildings in the UK, the Netherlands and Denmark.

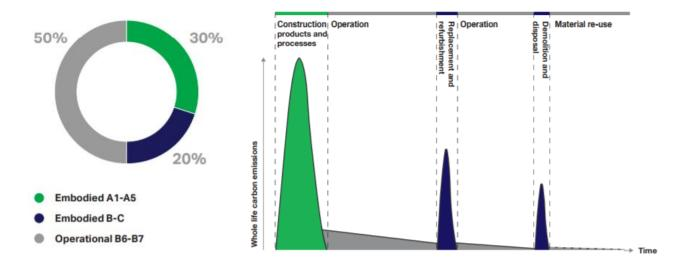


Figure 4: Estimated distribution of carbon emissions per life cycle stage (Source: WBCSD, 2021a)

#### 2.1. The heavy climate impact of steel and cement

Cement and steel manufacturing weighs heavily in energy-related emissions, making up almost **three-fifths of energy-related emissions from material manufacturing** (cf. Table 1). Their share is even larger if process-related emissions are accounted for.

In 2018, cement production alone accounted for 7% of all energy and process-related<sup>4</sup> greenhouse gas emissions worldwide and is expected to rise by 12-23% by 2050 (SEI, 2018; IEA, 2018). About half of global cement production is used for buildings (GlobalABC, 2020b). The extreme demand for concrete is illustrated by the high need for sand that leads to massive illegal sand mining activities, threatening shorelines, rivers and seabeds (Block, 2019). The construction industry consumes over 25,9 billion tonnes of sand per year (UNEP, 2019).



Figure 5: Cement production is expected to increase by 12-25% by 2050

**Steel represents 7-9 % of global emissions**, with an expected growth rate of 30% by 2050 (Energy Transitions Commission, 2018). 30% of the global production of steel is used for buildings (GlobalABC, 2020b). For EU countries, a study found that in 2011, steel and aluminium made up 51% of the total embodied energy emissions in EU countries (cf. A8 in *Annex*) (ECORYS, 2014).



Figure 6: 30% of the global production of steel is used for buildings.

Nevertheless, **other conventional materials like aluminium, plastic and glass** also weigh heavily, making up two-fifths of of energy-related emissions from material manufacturing (cf. Table 1).

<sup>&</sup>lt;sup>4</sup> In addition to the energy related emissions, the production of cement also emits inherent chemical absorption. These emissions make up more than 50% of the global embodied emissions of cement (Lehne et al. 2018).

## 2.2. The need for data

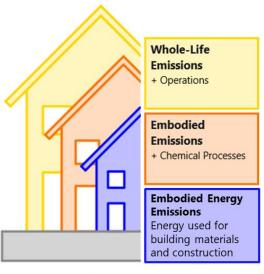
**Lifecycle analysis of building design options is a gamechanger to address embodied carbon.** Quantifying and comparing embodied emissions allows planners and architects to compare options for design and materials. It is also the basis for national and local policies and investment decisions.

**Life Cycle Assessment (LCA)** is the most widely recognized procedure to quantify embodied emissions and examine environmental impacts throughout a building's life cycle. It follows an internationally standardised procedure (ISO 14040:2006). Several tools are available to assess embodied emissions (cf. *A1 in Annex*).

#### **Scopes of Emissions in Life-Cycle Assessments**

A Life-Cycle Assessment allows the calculation of different scopes of emissions (ISO 14040:2006).

- Emissions from embodied energy include emissions from the use of energy for the production of building materials and construction activities throughout the life cycle of a building. This includes material extraction, transport, processing, manufacturing, construction, maintenance, repair, replacement, refurbishment, deconstruction, waste processing, and disposal (EN 15978, 2011).
- Embodied emissions (or embodied carbon) include both the emissions from embodied energy and the inherent chemical absorption and emission properties of building materials. For example, cement is produced through the decarbonisation of limestone, a chemical reaction that emits carbon dioxide (CO<sub>2</sub>), while wood absorbs CO<sub>2</sub> during growth.
- <u>Whole-life emissions</u> are the sum of embodied emissions and operational emissions from energy consumption for the operation of the building and its appliances over its entire life cycle.





**Data about building materials** and their properties in a specific local context are needed to calculate embodied carbon. In several countries and jurisdictions, databases have been developed that specify the properties of certified products (cf. examples in Annex A2 and A3). There is a need to further build up and refine such databases, especially in developing countries. Innovative new (or even "traditional") low carbon building materials need to be tested and certified to be included rapidly into these databases to promote their use.

Nevertheless, the lack of data of existing building materials and incomplete databases should not prevent the development and application of innovative new low embodied carbon materials. Setting up and developing databases can be complex, time-consuming and costly. Therefore, with time and application experience, databases can be built up in parallel to practical application, then expanded and regularly updated over time.

#### **UNFCCC – Compendium on Greenhouse Gas Baselines and Monitoring**

The Compendium on Greenhouse Gas Baselines and Monitoring. Building and Construction Sector (UNFCCC, forthcoming) provides an overview of different sources of greenhouse gas emissions from buildings and construction, as well as methodologies for quantifying these emissions to feed into national greenhouse gas inventories. The quantification methodology helps setting up national greenhouse gas inventory data of embodied emissions.

http://www.peeb.build/news-events/unfccc-monitoring-compendium

## 3. STRATEGIES TO AVOID EMBODIED CARBON – FROM DESIGN TO END-OF-LIFE AND BEYOND

We need to rethink how we design, construct and reuse our buildings. Embodied emissions **must be considered from the early planning and design stages onwards**. The potential to contain embodied emissions decreases rapidly, the further a project is developed (cf. Figure 8).

Strategies range from building less, to improved designs that require less material or use low-carbon materials. **Circular approaches to construction** turn buildings into banks of valuable materials that can be reused ("**urban mining**"), to reduce the need for new materials.

#### **Carbon reduction potential**

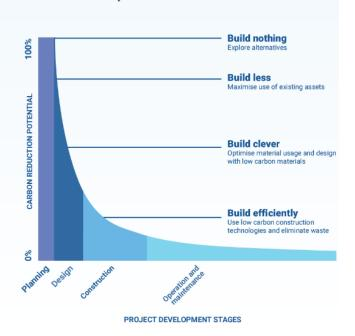


Figure 8: At the planning stage, the potential to reduce carbon emissions is highest. Source: WorldGBC, 2019

#### 3.1. Planning – build less, build smarter

The planning phase is key to reducing embodied carbon. This ranges from questioning the necessity of building something new, to optimising the set-up and location.

- **Renovate** existing assets rather than construct new ones.
- Mix and optimise uses rather than plan for single use.
- Promote compact urban spaces rather than low-density sprawl.
- Chose project sites where less material, foundation work and transport are needed.



Figure 9: Jaegersborg Water Tower was transformed into a modern student dormitory (Architects: Dorte Mandrup; Photo: Jens Markus Lindhe)

## 3.2. Design – materials, quantities, durability and recycling

Building designs and construction techniques can reduce embodied emissions. They also anticipate future uses and recycling (IEA-EBC, 2016).

Life Cycle Assessments should be used to guide design choices by evaluating and visualising the impact of different options.



Figure 10: The METI-School in Rudrapur combines climatefriendly design with regional low-carbon building materials (Architects: Anna Heringer & Eike Roswag, Photo: Kurt Hörbst)

- Reduction of materials used through building typology, geometry, volume<sup>5</sup> and materialsaving constructions (e.g. hollow ceilings).
- Low-carbon building materials including recycled materials.
- **Recycling** and single-variety separation of individual materials.
- High durability of components and design to reduce the needs for maintenance and renovation and to prolong the lifetime of the building.
- Adaptability to successive uses to ensure a long lifetime and reduce refurbishment.
- Less appliances, following concepts of sufficiency, and opt for appliances with a lower carbon footprint and high production efficiency.

#### Resources

#### IEA guidance for building designers

EA-EBC (2016). Basics for the Assessment of Embodied Energy and Embodied GHG Emissions for Building Construction. http://www.iea-ebc.org/Data/publications/EBC Annex 57 Guideline for Designers Part 1.pdf)

#### Low-carbon business models for real estate actors

Urban Land Insitute Greenprint Center (2019) Embodied Carbon in Building Materials for Real Estate.

https://americas.uli.org/wp-content/uploads/sites/2/ULI-Documents/Greenprint-Embodied-Carbon-Report FINAL.pdf

#### Resources on embodied carbon for designers and real estate actors

http://carbonleadershipforum.org/resources/clf-publications/

<sup>&</sup>lt;sup>5</sup> This needs to be calculated for each project. Vertical urban structures like skyscrapers might demand a higher amount of building materials in contrast to horizontal urban structures due to the consideration of cumulative loads of each unit (Schmidt et al. 2021).

### 3.3. Construction, refurbishment and end-of-life – more efficiency, less waste

Construction works, as well as refurbishment and deconstruction, are energy intensive. Improved technologies and smart management methods can reduce energy wastage and lower the carbon footprint (PEEB, 2019).

Nevertheless, the relative weight of construction, when compared to the production of building materials is small. A study in India found that just 2% of the embodied energy in construction projects stems from the actual construction of buildings. Still, improved technologies and smart management methods can significantly reduce energy waste and result in a lower carbon footprint (GIMP, 2021).



Figure 11: To reduce the impact of refurbishmentanddeconstruction,theUrbanMiningandRecycling(UMAR)ExperimentalUnitusesprefabricated elementsmade of recycled materials.(Architects: Werner Sobek, Dirk E. Hebel & FelixHeisel, Photo: Wojciech Zawarski)

- **Optimised construction works** save time, energy and money.
  - o Improved construction logistics through digital management tools
  - o Modular prefabrication to save time and energy on site
  - o Trained and well-equipped construction workers
- Clever refurbishment can bring efficiency gains on resources such as water, energy and materials.
- Circular economy or Cradle-to-Cradle approaches, and reusing, recovering and recycling materials can drastically reduce the embodied emissions of a building.
- Investing in material recycling chains instead of disposal can optimise material use, and lower transport and manufacturing costs over time.

## 4. BUILDING MATERIALS – FROM DECARBONISING CONCRETE AND STEEL TO ALTERNATIVE MATERIALS

### 4.1. Conventional vs. alternative building materials? We need both!

To reduce the carbon footprint of building materials and construction, we need swift action to **reduce the carbon footprint of conventional building materials**, while **increasing the market share of bio-based materials**. There is no "either – or"; both approaches are necessary: Concrete, steel, glass and other "modern" or conventional building materials still dominate current models of construction, so there is no way around addressing these emissions.



Figure 12: Upstream and downstream approaches to address embodied carbon in building materials. Graph: PEEB

At the same time, we need to **strive for circularity** in the way we produce and use building materials, both for conventional and alternative building materials.



Figure 13: The Urban Mining and Recycling (UMAR) Experimental Unit is an experimental building mostly constructed with fully reusable, recyclable and compostable building materials. (Architects: Werner Sobek, Dirk E. Hebel & Felix Heisel, Photo: Zooey Braun) **Building materials and design** need to be **adapted to local climate conditions**. In hot arid climates, building materials with a high thermal mass are needed, such as clay, natural stone or bricks. In humid subtropical climates, materials should allow for low thermal inertia and natural ventilation, such as timber, bamboo and light-weight facades (cf. PEEB, 2020; *Annex A*6).



Figure 14: Building materials should be selected to fit local climate conditions (Architects: T3 Architects, Photo: ALISA Production)

## **Checklist: Sustainable Building Materials**

- Life-cycle analysis, based on local data, to guide design decisions
- Building materials with **optimal properties** for the local climate.
- Low-carbon materials and avoid CO<sub>2</sub>-intensive materials like aluminium or steel.
- Low-processed materials that consume less resources for production and are easier to recover and recycle; Single-variety separation of individual materials.
- **Resistant materials** with a longer lifespan and less replacement or maintenance.
- **Reuse of materials** instead of manufacturing new products ("urban mining").
- Local value chains to lower transport emissions and strengthen the local economy.

## 4.2. Reducing the carbon footprint of conventional materials

There is no alternative to reducing the emissions of the most used building materials: steel-reinforced concrete and other conventional building materials like aluminium, plastic and glass. Given their massive weight in global greenhouse gas emissions, even gradual improvements in their production and use make a huge impact. The main strategies are an optimisation of production, resource-efficient design and recycling and circular approaches.

This section will focus on steel-reinforced concrete, given its high prevalence among building materials emissions. While in concrete big impacts can be made by changing the ingredients<sup>6</sup>, for steel the biggest gains can be made by reducing or decarbonizing the enormous energy demand for production. Resource-efficiency in design construction, as well as recycling applies to both.



#### Production

Figure 15: The energy-intensive production of steel and concrete has high savings potential

#### a) Optimise Production Processes

The energy intensive production of cement and steel can be made more efficient by using waste heat to produce electricity. Additionally, producing clinker with carbonation rather than hydration can reduce CO<sub>2</sub>-emissions by up to 70% (UN Environment, 2017). Low-carbon, renewable energy sources and better management of byproducts decrease the impact on the environment (Raabe et al., 2019).

#### b) Adding waste materials to substitute energy-intensive components in cement

Reducing the amount of clinker in cement by adding waste materials is an efficient possibility to lower greenhouse gas emissions. Still, cement contains on average only around 20% of substitutes, like fly ash from hard coal combustion and blast-furnance slag from iron ore mining (UN Environment, 2017). At the same time, the sustainability of substitutes needs consideration. While fly ash is an unused by-product of coal combustion now, its use depends on the continued use of coal-fired power plants. Agriculture waste products like cassava husks are possible "green" substitutes and already successfully tested in projects (BAM, 2019).

#### c) Innovation to improve the environmental impact

Research is ongoing into how to make concrete more sustainable, for example on CO<sub>2</sub> absorbing concrete using magnesium sulfate. Still, a lot of innovations are still in the trial stage and need to be improved (PACA, 2019).

<sup>&</sup>lt;sup>6</sup> Cement, a highly energy-intensive materials, is the main component for concrete, next to sand and gravel. 50% of the cement sector emissions are caused by the calcination of limestone to produce Portland clinker, a pre-product of cement. Another 40% of emissions are generated by energy use to heat the cement kilns to high temperatures (Lehne et al. 2018).

## **Design and construction**

#### a) Combination with natural materials

Reinforcing elements made of natural materials can replace energy-intensive steel to reduce the overall carbon footprint of reinforced concrete. Bamboo can be a sustainable alternative to steel. Bamboo fibres are combined to create a building material with equal or better properties in terms of bending capacity compared to a steel-reinforced system with identical diameters (Hebel et al., 2017).

#### b) Resource efficient construction to reduce the amount of concrete

The amount of concrete used can be reduced through economical construction techniques, by introducing hollow-core or even biaxial hollowed slabs. The reduced amount of concrete (25%-30%) in biaxial slabs also reduces the dead load of the slab element compared to a solid flat slab system, which contributes to even further material savings (CSBCBCA, 2012).

## Recycling

After the end-of-life of a building, materials should get separated and reused. Buildings should be planned to be recycled from the outset, and information recorded digitally. Whole building components might be reused, but mostly, individual materials are recycled. Recycling can reduce the overall carbon footprint of building materials, still some conditions limit the potential of the process. While steel can be made by recycling of metal scraps, the application is limited by the availability of metal scraps (Raabe et al., 2019).

Concrete building components can be crushed and reused as an ingredient for concrete and can substitute up to 45% of the gravel in concrete. Nevertheless, due to higher transport emissions, the primary energy demand of recycled concrete can be higher than conventional concrete. An analysis is needed before implementation (Lieblang, 2013).

## 4.3. Alternative building materials – from bio-based to recycled

Bio-based materials have been used for a long time all across the globe. Worldwide, specialized value chains are being developed to produce these materials as "modern" building materials with excellent static and thermal properties. The following presents a snapshot of alternative materials that can be used in construction – from bio-based materials such as wood and clay to recycled plastic. Given their local nature, a large range of alternative building materials exists.

#### Wood and bamboo



Figure 16: Especially in moderate climate zones, wood can be a climate-friendly building material with excellent thermal properties. ARTIS GmbH in Berlin, (Architects: ZRS)

Timber has excellent thermal as well as static properties and can replace steel and reinforced concrete. Trees act as a carbon sink, and the use of wood can considerably bring down emissions. To lower transport emissions, the usage of native wood species should be preferred.

While wood is a great building material, it can be an environmentally harmful choice when there are not enough local wood resources.

## Clay and earth



Figure 17: Clay materials have excellent moisture absorption properties and increase thermal comfort in buildings. Jiyan Health Garden, Iraq Architects: ZRS Architekten)

Locally sourced and unprocessed rammed earth can replace concrete and is increasingly being used as a "modern" building material. Clay can be processed and transformed into clay bricks or boards. Clay and loam building materials provide an excellent thermal indoor climate but, unlike fired bricks, they have only limited load-bearing capacity. Therefore, these materials are suitable for infill and non-load-bearing walls.

Because of an almost infinite capacity to be recyced or upcycled, earth building materials have a low energy balance in the entire lifetime (Blaschek et al., 2017). In Senegal, the company <u>Elementerre</u> produces compressed earthblocks with improved quality standards by replacing the traditional handmade production of the earth blocks with mechanical presses.

#### **Recycled plastic**



Figure 18: Plastic waste is available everywhere and can be used as a building material

Every year, the world produces around 400 million tonnes of plastic, of which only 9% gets recycled. Converting plastic waste into building materials offers a huge potential to increase the lifespan of previously unrecyclable plastics. Enterprises like <u>conceptos plasticos</u> or <u>ByFusion</u> use plastic waste to transform it into waterproof bricks (WorldGBC, 2020).

#### Natural fibres



Figure 19: Typha, a cane, can be used for insulation and in earth bricks

Eco-Pavilion, Senegalese Ministry of Environment Architects: CraTerre Straw and other plantbased products provide excellent insulating properties and are less polluting than conventional insulations, and often 100% compostable. Other plant-based insulations include hemp, wood wool or flax.

Types of cane, like typha an invasive fast growing plant in watery areas, are water repellent and can be used for roof cladding, insulation and in earth bricks. Typha can be transformed into insulation with a high compressive strength at a low heat conductivity ( $\lambda \approx 0.055$  W/mK). This is promoted in the TyCCAO project in Senegal.

Innovative types of concrete mixing organic materials such as hemp or recycled fibres reduce the need for reinforcement.

#### Mycelium



Figure 20: Mushroom materials are durable and naturally fire resistant

Mycelium, the root system of fungi, could be used as a building material with both structural and thermal properties. It can be cultured on low-grade agricultural waste, sequestering the carbon stored in the biomass.

Manufacturers like <u>BIOHM</u> or <u>MycoWorks</u> are testing technologies to convert mycelium into functional building components (Fairs, 2021).

## 5. WAY FORWARD – HOW CAN WE ACCELERATE THE SHIFT TO LOW-CARBON BUILDINGS?

Low-carbon building materials and construction are ready to be scaled up. Companies and start-ups across the globe have developed alternative materials as a state-of-the-art product for today's real-estate markets, and large corporations are looking to green the production of cement and steel.

Still, without dedicated policies or dedicated support, sustainable building materials will not get into the mainstream. Embodied carbon targeting policies are necessary for a business environment that tackles embodied carbon. In the absence of an effective price on carbon, the following measures are needed to incentivise and accelerate the shift (cf. GlobalABC, 2016; WGBC, 2019; CNCA 2021).

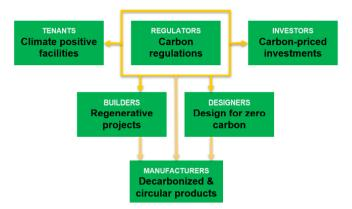


Figure 21: Business environment and requirements to bring about zero carbon construction. Graph: CNCA 2021

## 5.1. Policy

Policies at the national and local level are essential to set the framework for action in the building sector and send signals to industry actors (cf. figure 21). Regulation remains the most effective way to address embodied emissions.

### **Climate targets**

- NDCs: ambitious national climate targets to guide national policies and attract climate financing. For example, nine countries in Africa have set NDC targets related to decarbonizing concrete production (cf. A9 in Annex).
- Baseline data: Knowledge about the embodied carbon content of the current building stock is needed for calculating emission baselines and setting mitigation targets and for monitoring, reporting and verification (MRV) of impacts over time.

### Regulation

- National policies addressing embodied carbon (cf. One Click LCA Ltd., 2018), for example:
  - Life-cycle emission reporting requirements
  - $\circ$   $\;$  Setting limits to the embodied carbon content of building parts and components  $\;$
  - Specific strategies and policies addressing the highest emitting materials (e.g. cement and steel and other high-emissions materials)

#### Standards and norms

- **Certification** of alternative or new materials and products, including recycled materials or pre-fabricated elements, to make their use possible.
- Adaptation of building standards to accommodate lower-carbon building materials, e.g. in the cement industry.

#### Labels and certification

 Labels and (voluntary) certification schemes increase transparency for consumers and provide the basis for public support. 26 countries had about 130 voluntary certifications and standards for low embodied emissions buildings in 2018 (One Click LCA Ltd., 2018).

#### **Public procurement**

 Life-cycle carbon requirements, or specifications about materials and resource-efficient design and recycling for new buildings and refurbishment.

#### Cities and embodied carbon

Cities can be important actors, for example by setting standards in the context of **land sales** and urban planning policies, embodied carbon requirements for building permits and public procurement for municipal buildings, as well as through waste management.

### French environmental building regulation "RE2020"7

The new French environmental regulation for buildings and construction will enter into force on 1st January 2022. This regulation represents a major step in the decarbonisation of the building sector by setting ambitious targets for the reduction of the energy consumption of new buildings compared to the previous regulation (RT2012), and by requiring, for the first time, that new buildings meet embodied carbon targets.

<sup>&</sup>lt;sup>7</sup> http://rt-re-batiment.developpement-durable.gouv.fr/ https://www.legifrance.gouv.fr/jorf/id/JORFTEXT000043877196 https://www.legifrance.gouv.fr/jorf/id/JORFTEXT000043936431

## 5.2. Finance

Financial decisions are fundamentally influenced by policy. At the same time, targeted actions by and for financial actors can accelerate the shift.

#### **Financial** incentives

- **Green building programmes** that provide financial incentives to buildings that meet embodied carbon criteria
- Incentives, such as tax rebates to manufacturers for low carbon building components or products

#### Investors

- **Support investors** setting and implementing decarbonization policies for the real estate part of their investment portfolios (cf. WBSCD 2021b).
- Transparency through reporting requirements: Sustainable financing initiatives such as the European Union's Renewed Sustainable Finance Strategy with its taxonomy of sustainable investments makes reporting on lifecycle emissions mandatory for assets deemed renewable (cf. PEEB 2021).

### **Development** banks

- **Embodied carbon accounting**: Development banks should demand lifecycle assessments for the projects they finance and monitor embodied carbon as part of their project monitoring.
- **Financing criteria:** Eligibility criteria for financial project support should include requirements to reduce the amount of embodied carbon.

## 5.3. Knowledge and capacity

Knowledge about how to construct with, certify and sell low-carbon materials is needed to transform the market.

#### Technical knowledge

- **Applied research:** Cooperation between research institutions and construction companies is needed, from innovative building materials to more efficient construction techniques.
- Manufacturers and suppliers: Innovation knowledge for new products including recycled materials
- **Technical capacities:** Design and construction professionals need to build up expertise about life-cycle analyses, low-emissions materials and material-saving techniques.
- National testing laboratories and facilities need to gain experience with low-carbon materials and innovations

#### Data

• **Building material databases:** Databases with country-specific information on the properties of building materials are needed to calculate emissions as the basis for regulation and financing. Such databases are not available in most developing countries.

#### Market development

- **Business skills:** Private sector suppliers of sustainable building materials need to develop larger value chains to increase their market share.
- Developers: Information about design solutions, market potential and business models are needed.
- Builders, construction companies: Knowledge on new construction methods and installation procedures during construction.
- **Customer awareness:** Market demand can be stimulated through awareness raising about the benefits of building materials and labels, especially for commercial users.

## REFERENCES

- Azari, R. (2019), *Life Cycle Energy Consumption of Buildings; Embodied* + Operational. Sustainable Construction Technologies, 123–144.
- BAM, Bundesamt für Materialforschung (2018), Green Concrete in Africa. <u>https://www.bam.de/Content/EN/Standard-Articles/Topics/Infrastructure/article-green-concrete-from-africa.html</u>
- Blaschek, J.; Ziegert, C. (2017), *The Example of Industrial Earth Building Materials in Germany*. In: Dirk E. Heisel, Felix Heisel (Hg): Cultivated Building Materials Industrialized Natural Resources for Architecture and Construction
- Block, India (2018), New material made from desert sand could offer low-carbon alternative to concrete. Dezeen. https://www.dezeen.com/2018/03/24/desert-sand-could-offer-low-carbon-concrete-alternative/

CNCA (2021), City Policy Framework for dramatically reducing embodied carbon – 52 detailed policies to reduce embodied carbon.

http://carbonneutralcities.org/wp-content/uploads/2021/02/City-Policy-Framework-for-Dramatically-Reducing-Embodied-Carbon.pdf

- CSBCBCA (2012), The Centre for Sustainable Buildings and Construction, Building and Construction Authority Sustainable Construction: A Guide on Concrete Usage Index. <u>https://www.iip.kit.edu/downloads/2012\_Singapore\_resourceefficient\_Cement\_publication.pdf</u>
- ECORYS (2014), Resource Efficiency in the Building Sector Final Report. https://ec.europa.eu/environment/eussd/pdf/Resource efficiency in the building sector.pdf
- EIB (2020), The EIB Circular Economy Guide Supporting the circular transition. https://www.eib.org/attachments/thematic/circular\_economy\_guide\_en.pdf
- Energy Transitions Commission (2018), *Reaching zero carbon emissions from steel*. <u>https://www.energy-transitions.org/publications/mission-possible-sectoral-focus-steel/ - download-form</u>
- Fairs, Marcus (2021), Mycelium is "part of the solution" to carbon-negative buildings. Dezeen. https://www.dezeen.com/2021/06/25/carbon-negative-buildings-mycelium-insulation-fire-proofing/
- GlobalABC (2016), Global Alliance for Buildings and Construction: Global Roadmap Towards low-GHG and Resilient Buildings.

https://globalabc.org/resources/publications/global-roadmap-towards-low-ghg-and-resilient-buildings

- GlobalABC (2017), Global Alliance for Buildings and Construction, International Energy Agency and the United Nations Environment Programme: 2017 Global Status Report: towards a zero-emission, efficient and resilient buildings and construction sector <u>https://www.worldgbc.org/sites/default/files/UNEP%20188 GABC en%20%28web%29.pdf</u>
- GlobalABC (2018), Global Alliance for Buildings and Construction, International Energy Agency and the United Nations Environment Programme: 2018 Global Status Report: towards a zero-emission, efficient and resilient buildings and construction sector, p. 43. <u>https://www.worldgbc.org/sites/default/files/2018</u> <u>GlobalABC Global Status Report.pdf</u>
- GlobalABC (2019), Global Alliance for Buildings and Construction: 2019 Global Status Report for Buildings and Construction. Retrieved from <u>https://globalabc.org/resources/publications/2019-global-status-report-buildings-and-construction</u>

- GlobalABC (2020a), Global Alliance for Buildings and Construction: Buildings and Climate Change Adaptation: A Call for Action. <u>https://globalabc.org/resources/publications/buildings-and-climate-change-adaptation-call-action</u>
- GlobalABC (2020b), Global Alliance for Buildings and Construction: 2020 Global Status Report for Buildings and Construction. https://globalabc.org/sites/default/files/inline-files/2020 Buildings GSR\_FULL\_REPORT.pdf
- Guo, H., Liu, Y., Meng, Y., Huang, H., Sun, C., & Shao, Y. (2017), *A comparison of the energy saving and carbon* reduction performance between reinforced concrete and cross-laminated timber structures in residential buildings in the severe cold region of China. Sustainability, 9(8), 1426. <u>https://www.researchgate.net/publication/319093542 A Comparison of the Energy Saving and Carbon</u> <u>Reduction Performance between Reinforced Concrete and Cross-</u> Laminated Timber Structures in Residential Buildings in the Severe Cold Region of China
- Hebel, D.; Heisel, F.; Javadian, A; Müller, P.; Lee, S.; Aigner, N.; Schlesier, K. (2017), *Constructing with Engineered Bamboo*. In: Dirk E. Heisel, Felix Heisel: Cultivated Building Materials – Industrialized Natural Resources for Architecture and Construction
- IEA (2018), International Energy Agency: Technology Roadmap: Low-Carbon Transition in the Cement Industry. <u>https://iea.blob.core.windows.net/assets/cbaa3da1-fd61-4c2a-8719-</u> <u>31538f59b54f/TechnologyRoadmapLowCarbonTransitionintheCementIndustry.pdf</u>
- IEA (2020), International Energy Agency: Energy Technology Perspectives 2020. <u>https://iea.blob.core.windows.net/assets/7f8aed40-89af-4348-be19-</u> <u>c8a67df0b9ea/Energy Technology Perspectives 2020 PDF.pdf</u>
- IEA (2021), International Energy Agency: Net Zero by 2050 A Roadmap for the Global Energy Sector. <u>https://iea.blob.core.windows.net/assets/4482cac7-edd6-4c03-b6a2-8e79792d16d9/NetZeroby2050-</u> <u>ARoadmapfortheGlobalEnergySector.pdf</u>
- IEA-EBC (2016), *IEA Energy in Buildings and Communities Programme: Basics for the Assessment of Embodied Energy and Embodied GHG Emissions for Building Construction*. Annex 57. Guideline for Designers and Consultants. Part 1. <u>http://www.iea-ebc.org/Data/publications/EBC Annex 57 Guideline for Designers Part 1.pdf</u>
- Lehne, Johanna; Preston, Felix (2018), *Making Concrete Change Innovation in Low-carbon Cement and Concrete*. <u>https://www.chathamhouse.org/2018/06/making-concrete-change-innovation-low-carbon-cement-and-concrete</u>

Lieblang, Peter (2013), Nachhaltiges Bauen mit Beton. In: Peck, Martin: Moderner Betonbau Atlas

- One Click LCA Ltd. (2018), The Embodied Carbon Review: embodied carbon reduction in 100+ regulations & rating systems globally. <u>https://www.oneclicklca.com/embodied-carbon-review/</u>
- Orr, J., Copping, A., Emmitt, S., Ibell, T., & Drewniok, M. (2018), *MEICON Minimising Energy in Construction: Survey* of Structural Engineering Practice. Universities of Cambridge and of Bath. <u>https://www.repository.cam.ac.uk/handle/1810/287863</u>
- PACA (2019), Pennsylvania Aggregates and Concrete Association Eco-Friendly Alternatives to Traditional Concrete. <u>https://www.specifyconcrete.org/blog/eco-friendly-alternatives-to-traditional-concrete</u>
- PEEB (2019), Business Models for Green New Buildings. https://www.peeb.build/imglib/downloads/PEEB\_BusinessModels.pdf
- PEEB (2019), Smart and efficient Digital solutions to save energy in building. https://www.peeb.build/imglib/downloads/PEEB\_DigitalSolutions\_web.pdf

- PEEB (2020), Better Design for Cool Buildings. Working Paper. https://www.peeb.build/imglib/downloads/PEEB Cool Buildings Working Paper August 2020.pdf
- PEEB (2021), The EU taxonomy what does it mean for buildings? https://www.peeb.build/imglib/downloads/PEEB\_EU\_Taxonomy.pdf
- Raabe, Dierk; Olivetti, Elsa A. (2019), *Strategies for improving the sustainability of structural metals*. <u>https://www.researchgate.net/publication/337068458 Strategies for improving the sustainability of structural metals</u> <u>ctural metals</u>
- Schmidt, W.; Anniser, J.; Manful, K. (2019), *ISEE Reflections A sustainability point of view on horizontal and vertical urban growth*. <u>http://isee-africa.com/wp-content/uploads/2019/12/4-W.Schmidt-et-al h-vs-v-urban-</u>
  - growth ISEE 2019.pdf
- Stockholm Environment Institute (2018), *Low-emission steel production decarbonising heavy industry*. <u>https://www.sei.org/perspectives/low-emission-steel-production-hybrit/</u>
- UN Environment (2017), Eco-efficient cements: Potential economically viable solutions for a low-CO<sub>2</sub> cement-based materials industry. Retrieved from <u>https://wedocs.unep.org/bitstream/handle/20.500.11822/25281/eco\_efficient\_cements.pdf?sequence=1&\_isAllowed=y</u>
- UN Environment (2019), Sand and Sustainability: Finding new solutions for environmental governance of global sand resources. https://wedocs.unep.org/handle/20.500.11822/28163
- UNFCCC (Forthcoming), Compendium on Greenhouse Gas Baselines and Monitoring Building and Construction Sector
- Urban Land Institute Greenprint Center (2019), Embodied Carbon in Building Materials for Real Estate. <u>https://americas.uli.org/research/centers-initiatives/greenprint-center/greenprint-resources-2/best-practices-in-sustainable-real-estate/embodied-carbon-in-building-materials-for-real-estate/</u>
- WBCSD (2020), Building System Carbon Framework https://www.wbcsd.org/contentwbc/download/9731/146973/1
- WBCSD (2021a), Net-Zero Buildings Where do we stand? https://www.wbcsd.org/contentwbc/download/12446/185553/1
- WBCSD (2021b), Decarbonizing construction. Guidance for investors and developers to reduce embodied carbon <u>https://www.wbcsd.org/contentwbc/download/12455/185688/1</u>
- WBGU (2016), German Advisory Council on Global Change Humanity on the move: Unlocking the transformative power of cities.

- WorldGBC (2019), World Green Building Council: Bringing embodied carbon upfront coordinate action for the building and construction sector to tackle embodied carbon. <u>https://www.worldgbc.org/news-media/bringing-embodied-carbon-upfront</u>
- WorldGBC (2020), World Green Building Council: Why plastic waste is the perfect building material. https://worldgbc.org/why-plastic-waste-perfect-building-material

World Green Building Trends (2018), 2018 SmartMarket Report.

https://www.worldgbc.org/news-media/world-green-building-trends-2018-smartmarket-reportpublication

WWF Deutschland (2019), *Klimaschutz in der Beton- und Zementindustrie*. <u>https://www.wwf.de/fileadmin/fm-wwf/Publikationen-PDF/WWF Klimaschutz in der Beton-</u> <u>und Zementindustrie WEB.pdf</u>

#### **Figures**

Cover: Photo by Shivendu Shukla, Retrieved from https://unsplash.com/photos/3yoTPuYR9ZY Figure 1: Photo by John Cameron, Retrieved from https://unsplash.com/photos/9feFICPEzQE Figure 2: Graph by PEEB, based on GlobalABC 2020 Figure 3: Graph by GlobalABC 2017 Figure 4: Graph by WBCSD 2021a Figure 5: Photo by Anna Waldl, Retrieved from https://pixabay.com/de/photos/betonpumpe-beton-betongie%C3%9Fen-2222450/ Figure 6: Photo by Mads Enequist, Retrieved from https://unsplash.com/photos/RxLjmG5M4NQ Figure 7: Graph by PEEB Figure 8: Graph by WorldGBC 2019 Figure 9: Architects: Dorte Mandrup, Photo: Jens Markus Lindhe Figure 10: Architects: Anna Heringer und Eike Roswag-Klinge, Photo: Kurt Hörbst Figure 11: Architects: Werner Sobek, Dirk E. Hebel & Felix Heisel, Photo: Wojciech Zawarski Figure 22: Graph by PEEB Figure 13: Architects: Werner Sobek, Dirk E. Hebel & Felix Heisel, Photo: Zooey Braun Figure 14: HIPPOFARM Dormitory - Architects: T3 Architects, Photo: ALISA Production Figure 15: Photo by Yasin Hm, Retrieved from https://unsplash.com/photos/zHK gTTTds Figure 16: Architects & Photo: ZRS Architekten Ingenieure Figure 17: Architects & Photo: ZRS Architekten Ingenieure Figure 18: Photo by Nick Fewings, Retrieved from https://unsplash.com/photos/ywVgG0IDbOk Figure 19: Photo by Christopher Cassidy. Retrieved from https://unsplash.com/photos/dRrHgggNXnA Figure 20: Photo by Denny Müller. Retrieved from https://unsplash.com/photos/WVRGWpbn37Y Figure 21: Graph by CNCA 2021 **Tables** 

Table 1: Buildings operation and construction emissions estimates, 2019. Based on IEA 2020

#### Boxes

Box 1: International Initiatives to address embodied carbon Box 2: Scopes of Emissions Box 3: UNFCCC Compendium Box 4: Resources - Building Design Box 5: Checklist to ensure sustainable concepts

## ANNEX

#### Annex [A1]: Examples of life-cycle assessment tools

To quantify carbon emissions over the complete life-cycle of a building, life-cycle carbon footprint (LCA) methodologies can be used. LCA accounts for the carbon impacts of material manufacturing, transport, site wastage and installation, maintenance, use and repair, replacements during the life cycle, as well as end-of-life processing after the useful life of the building. Many LCA programmes are also capable of providing Life Cycle Costing (LCC), a powerful tool to present maintenance and replacement processes as well as operational energy and water use costs (One Click LCA Ltd., 2018). The LCA tools often have internal databases of different building materials, sometimes they use external data bases which are presented below.

Title	Country/Region		Website
EC3Tool	Global	Free Online Tool	www.buildingtransparency.org
eLCA	Germany	Free Online Tool	www.bauteileditor.de
eTool	Global	Free Online Tool	www.etoolglobal.com
GaBi	Global	Software	www.gabi.sphera.com
OneClickLCA	Global	Online Tool	www.oneclicklca.com
openLCA	Global	Free Software	www.openlca.org
SimaPro	Global	Software	www.simapro.com

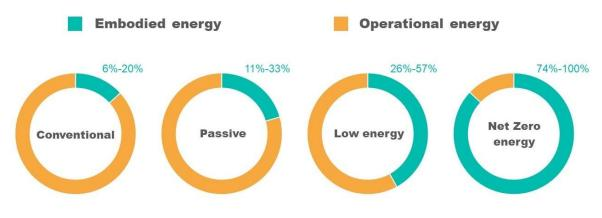
## Annex [A2]: Examples of LCA - Databases

Title	Country/Region	Description	Website
LCA Database	Global	Global Database	www.lcadatabase.com
ecoinvent	Global	Global Database	www.ecoinvent.org
GaBi LCI Data	Global	Global Database	www.gabi.sphera.com
ProBas	Germany	Free Database	www.probas.umweltbundesamt.de
Ökobaudat	Germany	Free Database	www.oekobaudat.de
InData	Global	Free Database	https://www.indata.network/

## Annex [A3]: Information Portals & Certifications

Title	Country/Region	Description	Website
Building Material Scout	Global	Database	www.building-material-scout.com
Cradle to Cradle	Global	Database, Certification	www.c2ccertified.org
Green Seal	Global	Database, Certification	www.greenseal.org
UI Spot	Global	Database	www.spot.ul.com

Annex [A4]: Rising importance of embodied energy in whole-life energy use of residential buildings



(author: PEEB; Source: Azari, R. (2019).



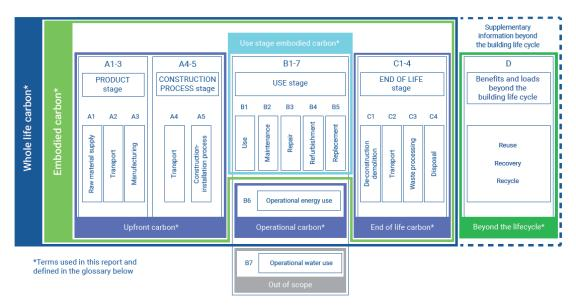


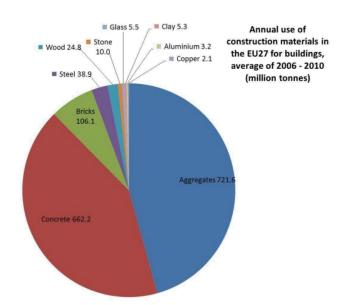
Figure 1: Terminology used in this report cross-referenced to terms and lifecycle stages defined in EN 15978

## Annex [A6]: Building Design Principles in Hot Climate Zones

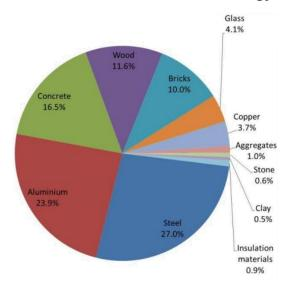
Climate-friendly design involves the choice of the right building materials and the adaptation of the building design to the regional climate conditions. The following table gives an overview of fundamental design principles for a hot climate:

	HOT ARID	TROPICAL DRY	TROPICAL WET	HUMID SUBTROPICAL	MEDITERRANEAN
THERMAL MASS	000	00	000	0	000
NATURAL VENTILATION	0	000	00	000	00
THERMAL INSULATION	000	00	000	0	00
SOLAR GAINS	0	0	00	00	00
BUILDING DESIGN					
	Massive or highly insulated building, airtight, blocking heat, with natural ventilation at night and mechanical cooling.	Light or mid-weight building, with natural ventilation all year around.	Massive or highly insulated building, airtight, with natural ventilation and mechanical cooling during hot periods.	Light or medium-weight building, well insulated, with natural ventilation in summer and comfortable in short cool winters.	Massive building, blocking heat during the day and naturally cooling down at night.
OOO= HIGHLY NEEDEDOO= SLIGHTLY NEEDEDO= NOT NEEDED					





Annex [A8]: Total Embodied Energy in Building Materials, 2011 (in EU) (ECORYS, 2014)



## Annex [A9]: NDC's of African countries with concrete/cement Contribution

Country	Submission	Text in NDC
	Year (NDC)	
Morocco	<u>Link</u> (2021)	l'inclusion de nouveaux sous-secteurs de l'Industrie, à savoir la production du ciment et la production des phosphates. Substitution d'une partie du clinker par les cendres volantes dans un mélange permettant d'obtenir du ciment aux caractéristiques désirées et contribuer à la réduction des émissions de GES par la réduction de la production du clinker.
Ghana	<u>Link</u> (2015)	No
Senegal	<u>Link</u> (2020)	Efficacité énergétique des cimenteries et la substitution du clinker et l'usage du gaz.
Ethiopia	Link (2021)	Clinker substitution – Replacing clinker in cement with adequate and available materials without compromising cement properties while saving from increased nitrogen use efficiency.
Tunisia	<u>Link</u> (2017)	The mitigation plan includes the use of a NAMA in the cement industry from 2016 onwards and access of this sector to carbon markets from 2021 onwards. The mitigation plan provides for the implementation, from 2016, of a plan to install facilities to transform solid waste into RDF (refuse derived fuel) intended for cement facilities.
Nigeria	<u>Link</u> (2021)	The priority mitigation measure in the IPPU sector (cement, iron, steel and ammonia production) is to reduce HFC gases in line with the Kigali Amendment to the Montreal Protocol. This means a phase-down of hydrofluorocarbons (HFCs)
Namibia	<u>Link</u> (2021)	Replace 23% clinker in cement production
Rwanda	<u>Link</u> (2020)	Mitigation potential from IPPU sources is by comparison relatively limited, with the majority of emissions reductions arising from increased use of clinker substitute for cement production (volcanic pozzolanas). Increased resilience of cement industry. Reduced reliance on imported energy supply.
Egypt	<u>Link</u> (2017)	Optimize the production of cement, lime, iron and steel, ammonia not used in urea, nitrogenous fertilizers and nitric acid



#### Publisher

Programme for Energy Efficiency in Buildings (PEEB) Secretariat c/o Agence Française de Développement (AFD) 5 Rue Roland-Barthes 75012 Paris, France E info@peeb.build T +33 (0) 1 53 44 35 28 I www.peeb.build

The Programme for Energy Efficiency in Buildings (PEEB) is funded by the German Federal Ministry for the Environment, Nature Conservation and Nuclear Safety (BMU), the French Ministère de la Transition écologique et solidaire (MTES), the Agence Française de Developpement (AFD) and the Fonds Français pour l'environnement mondial (FFEM). PEEB is catalysed by the Global Alliance for Buildings and Construction (GlobalABC).

PEEB is implemented by the Agence de l'Environnement et de la Maîtrise de l'Énergie (ADEME), AFD and Deutsche Gesellschaft für Internationale Zusammenarbeit (GIZ) GmbH.

#### Authors

Anna Zinecker, Jérémy Bourgault, Felix Lehmann

#### Responsible

Secretariat of the Programme for Energy Efficiency in Buildings (PEEB)

Image Credits © GIZ PEEB / as indicated

Published: October 2021

#### Funded by:









## Programme for Energy Efficiency in Buildings (PEEB) Secretariat

c/o Agence Française de Développement (AFD)5 Rue Roland-Barthes75012 Paris, France

E info@peeb.build T +33 (0) 1 53 44 35 28 I www.peeb.build